
Web Development

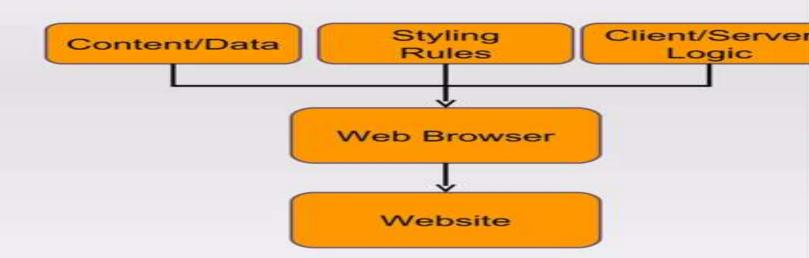




JavaScript

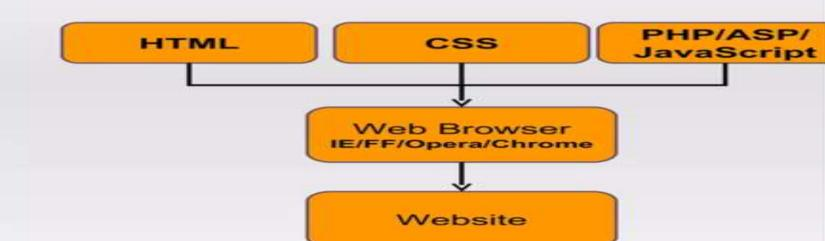
A web page, broken down





A web page, broken down





HTML= HyperText Markup Language

- A markup language designed for the creation of web pages and other information viewable in a browser.
- The basic language used to write web pages.
- File extension: .htm, .html

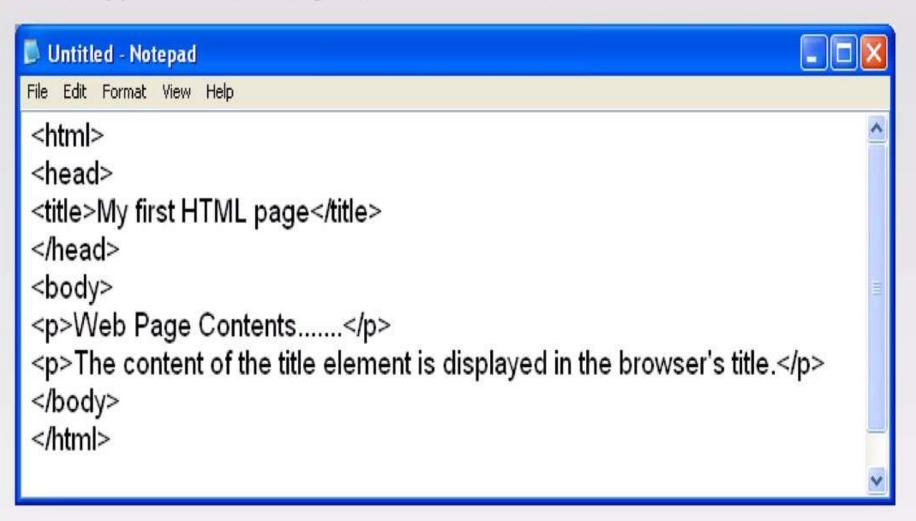
- <html>
- <head>
- <title>My first web page</title>
- </head>
- body>
- <h1>Hello everyone</h1>
- </body>
- </html>

- A tag is: Non-hierarchical keyword or term assigned to a piece of information
 - Document Tags:- The tags that are required for every HTML page we create.
- Tag usually goes with pair: an open tag () and an end tag ()
- < > Opening Tag
- </> Closing Tag

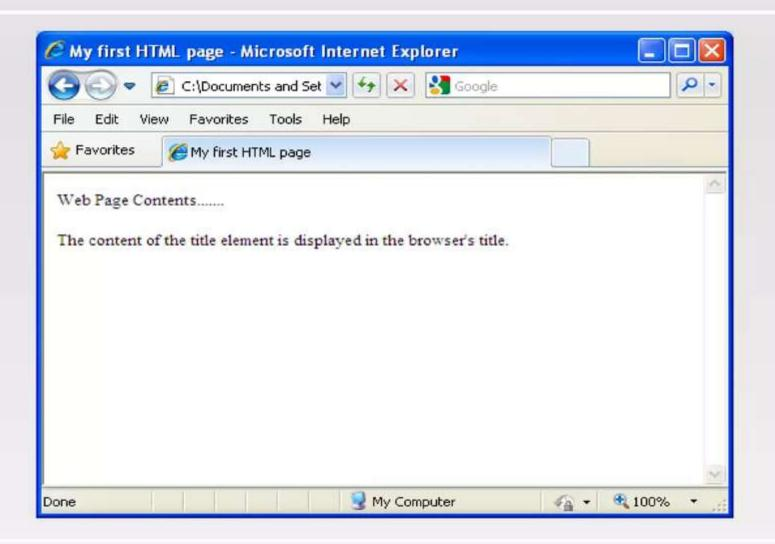
- The element content is everything between the start and the end tag (Hello)
- Some HTML elements have empty content(
)
- Most HTML elements can have attributes
- Its not case sensitive means the same as <P>

- Open a text editor (e.g. Notepad)
- Create your HTML document
 - Head not displayed with body
 - Body
- Save the HTML (extension of .htm or .html)
- Display your HTML document in WWW browser window.
- Check your work and modify as necessary.
- Upload it on the Web.

The body element defines the document's body and contains all the contents of an HTML document, such as text, hyperlinks, images, tables, lists, etc.



output



- The tag embeds an image in an HTML page.
- The tag has attributes: src , alt, height, width.

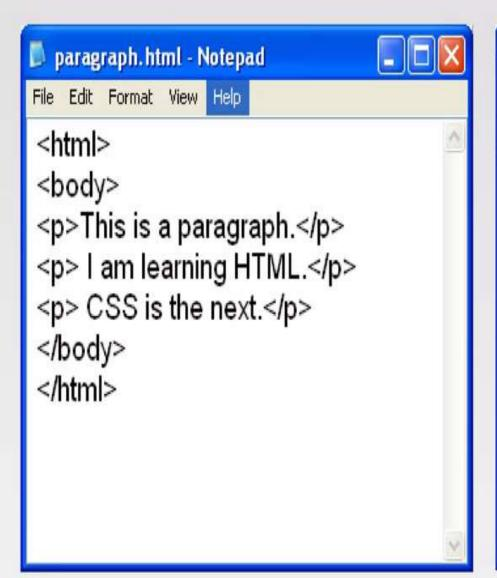
HTML code

<img src="sachin.jpg"
alt="sachin" height = "200"
width= "200">

output



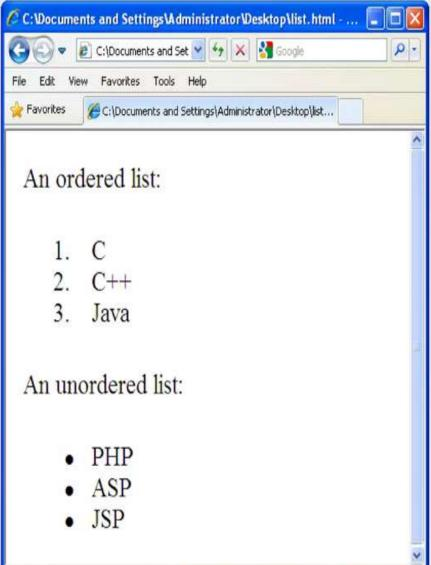
The tag defines a paragraph.





The tag defines a list item.





- The <a> tag defines an anchor.
- Attribute for <A ...> HREF = "URL"

 HREF indicates the URL being linked to.

A Hypertext link

< a href="http://www.google.com">Google

Output: Google

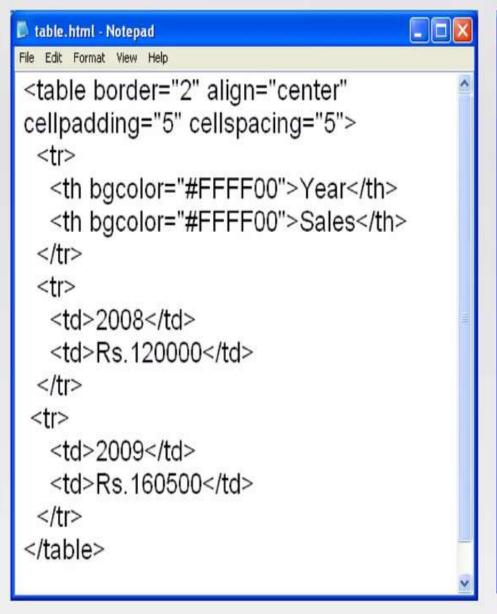
A Email link

Email me

Output: Email me

- The tag defines an HTML table.
- A simple HTML table consists of the table element and one or more tr, th, and td elements.
- Attribute Values

Value	Description
border	Specifies the width of the borders around a table
width	Specifies the width of a table
cellpadding	Specifies the space between the cell wall and the cell content
cellspacing	Specifies the space between cells
align	Specifies the alignment of a table



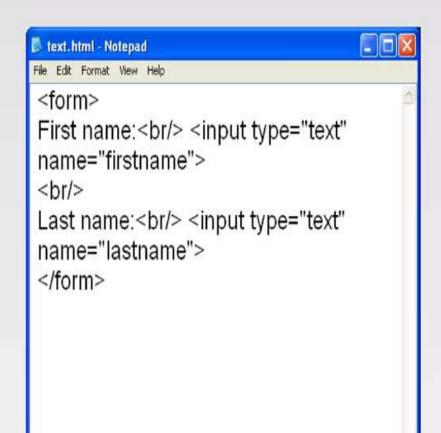


Attribute Values

Value	Description
button	Defines a clickable button
checkbox	Defines a checkbox
password	Defines a password field. The characters in this field are masked
radio	Defines a radio button
reset	Defines a reset button. A reset button resets all form fields to their initial values
submit	Defines a submit button. A submit button sends form data to a server
text	Defines a one-line input field that a user can enter text into. Default width is 20 characters

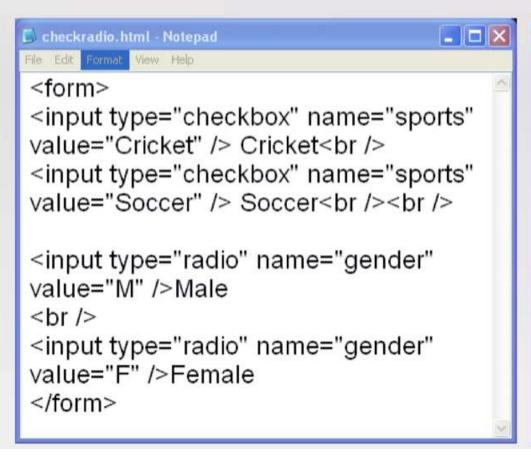
Text Input Fields

Used when you want the user to type letters, number, etc.



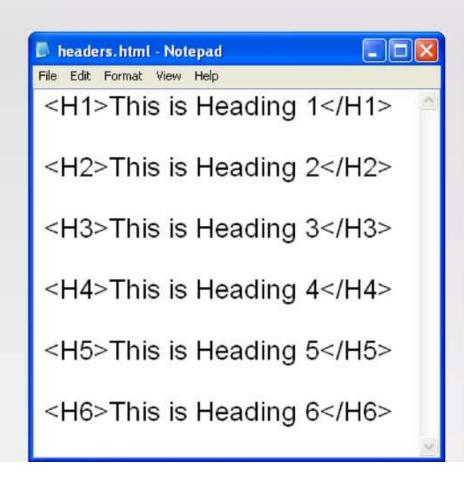
C:Wocuments and SettingsWdministratorWes	X
Google C:\Documents and Set ✓ 🎋 🗶 Google	
File Edit View Favorites Tools Help	
Favorites	
First name: Last name:	6

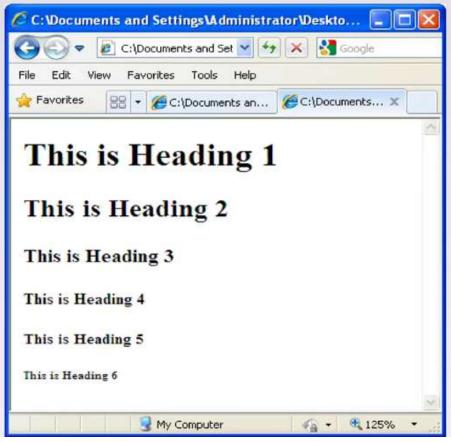
Checkboxes and Radio Button





<h1> defines the largest heading and <h6> defines the smallest heading.





THANKS

BY-PG DEPARTMENT OF COMPUTER SCIENCE AND APPLICATIONS